

Industrial Products Division




TRANSPORTATION CONNECTORS **DTM SERIES**TECHNICAL MANUAL

TABLE OF CONTENTS



Table of Contents



Introduction Features & Benefits

Ordering Information Product Data Material Specifications General Specifications

Contact Arrangements

Drawings

Plug Cable to Cable

Receptacle Cable to Cable

Contacts

Solid - Crimp Type

Stamped & Formed – Crimp Type

Tooling

Assembly

Contact Insertion and Removal

Field Proven Interconnection Systems – Applications

Sales & Service Information

Information contained herein is for reference only.

Consult factor for new envelope drawings, updated specifications, and additions to product lines.



Features and Benefits

Environmental Miniature Transportation Connectors

Deutsch DTM Series of transportation connectors feature a miniature contact with an enhanced design based on the world class, field-proven Deutsch "DT" Series.

The DTM is the connector to be used in harsh environmental applications where reliable signal circuits are critical to operating performance. Typical applications include on or around the engine, the transmission and under the hood. In fact, everywhere data signals or critical electronic circuits go, the field proven Deutsch design of the DTM will provide reliable peak connector performance.

The new series is available in six arrangements, (2, 3, 4, 6, 8, & 12 pin).

The low cost, size 20 contacts terminate AWG 16 to 24 gage wire (0.2mm² to 1mm²). Closed entry socket (female) contacts featuring spring action fingers are protected by a stainless steel hood. This allows for positive axial alignment while mating and prevents probe damage during testing.

Thermoplastic housings offer a wide operating temperature range (-55°C to +125°C). Silicone rear wire and internal peripheral interface seals allow the DTM to withstand moisture and fluids.

The new DTM offers reliability and performance in a connector that fits everyone's budget.


Specify Deutsch DTM



DEUTSCH

INDUSTRIAL PRODUCTS DIVISION

3850 Industrial Avenue, Hemet, California 92545
Telephone (909) 765-2250 • Fax (909) 765-2255
http://www.deutschipd.com



DTM 2 pin receptacle with - E003 Endcap Modification DTM 2 pin plug with - E008 Shrink Boot Adapter Modification

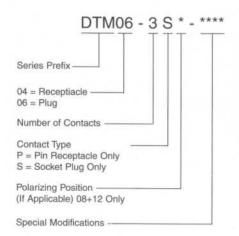
Features	Benefits		
Integral connector latch	Tactile and audible assembly feedback		
Rugged thermoplastic housing	Field proven long service life		
• -55°C to +125°C operating temperature	Engine compartment rated		
• Available in 2, 3, 4, 6, 8, & 12 contact arrangements	 Meets most harness design requirements 		
Silicone Seals	• Superior environmental seal		
• Accepts AWG 16 through 24 (1.0mm² to 0.2mm²)	• Seals on .053" to .120 dia. (1.35mm to 3.05mm)		
 Crimp contacts with option of gold or nickel finish, solid or stamped construction 	 Low cost, high reliability terminals for data & signal transmission 		
 Current rating 7.5 Amps all contacts @ 125 °C continuous 	 Meets most signal requirements 		
Fail-safe secondary locks	Positive contact retention		
Hand insertable/removable contacts	No special tools required		
Budget minded	Low installation costs		

Information contained herein is for reference only.

Consult factor for new envelope drawings, updated specifications, and additions to product lines. dtmseries.pdf




Ordering Information Connector Part Numbering System



Examples:

- E003 With End Cap Receptacle Only
- E008 With Shrink Boot Adapter Plug Only



General Specifications

Dielectric Withstanding Voltage Sea Level - 1500 VAC (RMS).

Current Rating

20GA. - 7.5 amps continuous

Silicone Insert

Front and rear seals provide water tight sealing.

Physical Shock

No unlocking, unmating or other unsatisfactory result after 50g's in each of the three perpendicular planes.

Submersion

Properly wired and mated connection will withstand immersion under three feet of water without loss of electrical qualities or leakage. Also meets DIN 40050, IP6K9K

Vibration

Maintains continuity and exhibits no mechanical or physical damage after vibration levels of 20g's at 10-2000Hz.

Temperature

Operative at temperatures from -55°C to +125°C at rated current.

Contact Retention

Contacts withstand a minimum load of 20 lbs.

Thermal Shock

No cracking, chipping or leaking after 5 cycles from -55 °C to +125 °C

Information contained herein is for reference only.

Consult factor for new envelope drawings, updated specifications, and additions to product lines.

Insulation Resistance

1000 megohms minimum at 25°C

Usable Wire Size

No. 20 stamped and formed contacts receive conductor AWG 16 - 20 (1mm² to .5mm²) wire.

No. 20 solid contact accepts AWG 20-24 (0.5 mm² to 0.2 mm²).

Rear insert will seal on smooth insulation from .053" to .120" o.d. (1.35mm to 3.5mm o.d.).

Durability

No electrical or mechanical defects after 100 cycles of engagement/ disengagement.

Contact Millivolt Drop

SOLID	WIRE GAUGE	TEXT AMPS	MILLIVOLT DROP*
20	20	7.5 Amps	60
STAMPED & FORMED			
20	20	7.5 Amps	100

"Lees Drop through were


Material Specification

- Housing (Plug & Receptacle) Thermoplastic
- Seals Silicone Elastomer Secondary Locks - Thermoplastic
- Contacts Copper Alloy, Nickel Plated, Gold Optional

Information contained herein is for reference only. Consult factor for new envelope drawings, updated specifications, and additions to product lines.

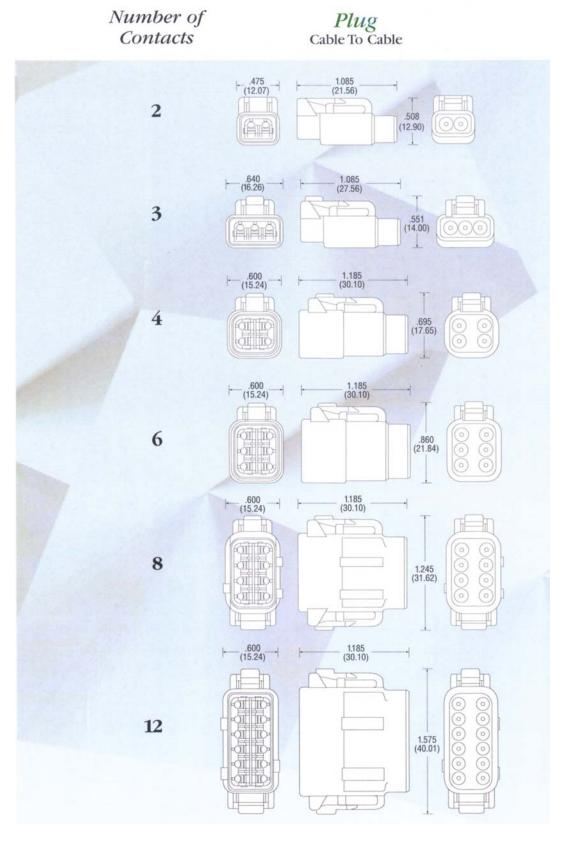
Contact Arrangements

Contact Arrangements

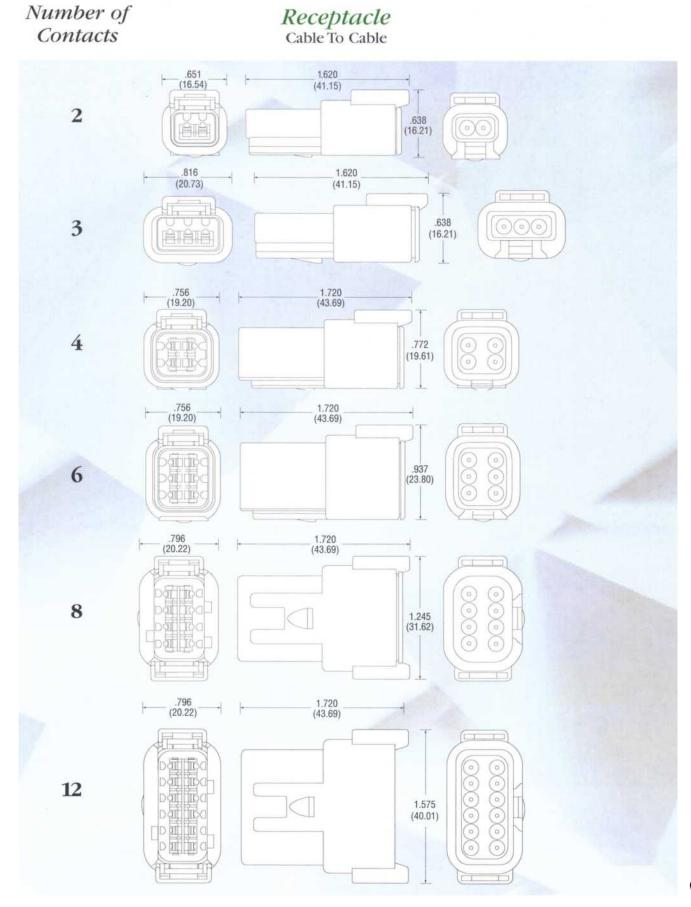




Consult factor for new envelope drawings, updated specifications, and additions to product lines. Information contained herein is for reference only.



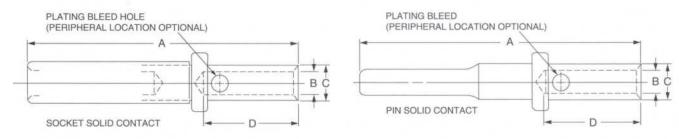






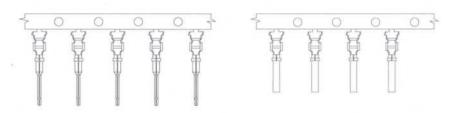
Contacts

Solid - Crimp Type - Nickel Plated* (Bulk)



CONTACT PART NUMBER	SIZE & TYPE	A MAX	B MIN	C MAX	D MIN	WIRE GUAGE RANGE	RECOMMENDED STRIP LENGTH	HAND CRIMP TOOL	PRODUCTION CRIMP TOOL
0460-202-20141 0462-201-20141	20 PIN 20 SOC.	.720 .656	.043 .048	.078 .078	.157 .157		.156218 (3.96 - 5.54 mm) .156218 (3.96 - 5.54 mm)	HDT-48-00	HDP-400

Stamped & Formed - Crimp Type - Nickel Plated* Strip Form (4000 Per Reel)



STAMPED & FORMED CONTACT PART NUMBER	SIZE & TYPE	WIRE GAGE RANGE	INSULATION O.D.	RECOMMENDED STRIP LENGTH	HAND CRIMP TOOL	PRODUCTION CRIMP TOOL
1060-20-0122 1062-20-0122 ** 1060-20-0222 ** 1062-20-0222	20 PIN 20 SOCKET 20 PIN 20 SOCKET	16, 18 & 20 AWG (1.0 - 0.5 mm²) 16, 18 & 20 AWG (1.0 - 0.5 mm²) 16, 18 & 20 AWG (1.0 - 0.5 mm²) 16, 18 & 20 AWG (1.0 - 0.5 mm²)	0.075" - 0.125" (1.90mm - 3.15mm) 0.075" - 0.125" (1.90mm - 3.15mm) 0.050" - 0.085" (1.30mm - 2.15mm) 0.050" - 0.085" (1.30mm - 2.15mm)	.150200 (3.81 - 5.08 mm)	DTT-20-00 DTT-20-00 DTT-20-02 DTT-20-02	DCT 20 - 02 - 00 DCT 20 - 02 - 00

^{*}Contact factory for optional plating.

^{**}Consult factory for availability.



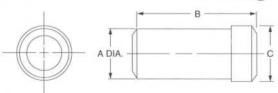
Tooling

DTT-20-0* Hand Crimp Tool Stamped & Formed Contacts



HDT-48-00 Universal Hand Crimp Tool Eight - Indent, Solid Contacts

Sealing Plug



PART NUMBER	CONT. SIZE	A DIA±.010	B DIM±.030	C DIAM±.015	
0413-204-2005	20		.575		



DTM SERIES ASSEMBLY

Assembly Contact Insertion



 Grasp crimped contact approximately 1.0" (25.4mm) behind the contact barrel.



Hold connector with rear grommet facing you.



 Push contact straight into connector grommet until a click is felt. A slight tug will confirm that it is properly locked in place.



4. Once all contacts are in place, insert orange wedge: receptacles - with half holes aligning with contacts. Plugs with contacts aligning behind full holes. The orange wedge will snap into place.

NOTE: The receptacle is shown - use the same procedure for plug.

Contact Removal



 Remove orange wedge using needlenose pliers to pull wedge straight out.



To remove the contacts, gently pull wire backwards, while at the same time releasing the locking finger by moving it away from the contact with a screwdriver.




Hold the rear seal in place, as removing the contact will displace the seal.

Field Proven Interconnection Systems




Electronic Transmission Systmems








Electronic Hitch Control



Electronic Fuel Injected Engines







Refer Systems







Generators



Light Systems







DEWISCH

Industrial Products Division COMMON CONTACT SYSTEM

DEUTSCH COMMON CONTACT SYSTEM

Fundamental to the Deutsch connector series is the principle that all wires are terminated by a single contact system. The only variation in contacts is that dictated by wire gauge. The word "common" describes the Deutsch contact system well. Deutsch contacts, whether solid or stamped and formed, can be assembled into the entire Deutsch connector family. Let's look at the common system of contacts, tooling, processes, and terminations in detail:

COMMON CONTACTS

The basic system uses five contact sizes: 4, 8, 12, 16, & 20. These are the only contacts that an O.E.M. or their supplier need stock no matter what connector is being terminated. Two styles of Deutsch contacts are available - solid crimp types, manufactured by a cold heading process of solid copper alloys. Stamped and formed contacts are manufactured with a series of progressive dies. Both contacts are interchangeable within the connector and are selected based upon the user's application. Stocking costs, engineering costs, and termination costs are all slashed, because the number of evaluations, test procedures, test reports, process standards, drawing notes, etc., are reduced, if not eliminated.

COMMON TOOLING

Two hand crimp tools are used to crimp the five different sizes of contacts to the wire end. For semi-automation to full automation, one universal crimp tool will crimp the volume required for wire termination.

COMMON PROCESSING

Using Deutsch contacts means that the way an O.E.M. supplier attaches a wire to its terminus never varies. This procedural standard allows electrical workers to become highly proficient in terminating Deutsch connectors.

COMMON TERMINATIONS

The selection of Deutsch connectors means that all contact terminations will be the same, thus reducing the chance of errors in the harness system. Performance, reliability, and maintainability are critical to any electrical system. The use of a common contact system eliminates many of the failures reported in harnesses where hundreds of different types of terminations are used. The end result of selecting Deutsch is increased profits and long term performance.

